

# WINTER ASSIGNMENT Bridge Course from Nur to KG-I

Session: 2023-2024

## THE HOLIDAY WORK

# 'EDUCATION IS THE PASSPORT TO THE FUTURE, FOR TOMORROW BELONGS TO THOSE WHO PREPARE FOR IT TODAY"

#### Dear Children,

We are sure that all of you would make plans for a fun filled winter vacation.

We wish that you enjoy your work with your family and friends. Freedom

brings more responsibility, keeping this in mind, we have planned most of

the activities for you to keep you engaged positively and your energies well

directed.

The holiday homework has been especially designed to strengthen the concepts taken up to ensure the maximum participation in the child's

developmental plan that would help to build, enrich senses, enrich vocabulary, enhance creativity and thinking skills.

Here are some ways by which you can make your holidays and learning at the same time:



- Talk about the things you see around.
- Converse in English as much as possible.
- Look after your Grandparents, parents, younger brothers and sisters.
- Help parents in small house chores, like dusting and organizing the house.
- Improve your pre-writing skills, practice strokes, scribbling before letters, numbers, haroof formation.

### **IMPORTANT INSTRUCTIONS**

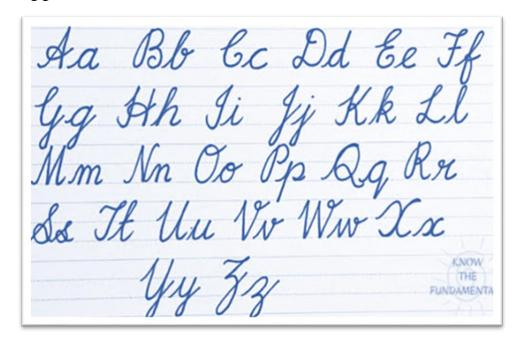
- 1. Parents are requested to help their ward while doing their winter assignment.
- 2. Keep separate (3 in 1) covered notebook for winter assignment.
- 3. Use scrap book for activities given.
- 4. Date of submission of holiday work will be notified.
- 5. After the said date no work will be accepted.
- 6. Parents are required to download and print the winter assignment and submit it along with the winter assignment notebooks.

### *Note:*

1. Incomplete and untidy work will not be accepted by the Teacher Incharge.

## **English:**

Write upper-case and lower-case cursive letters  $(A \ a - Z \ z)$ .



**Note**: Follow the same pattern and practice it on 3 in 1 notebook.

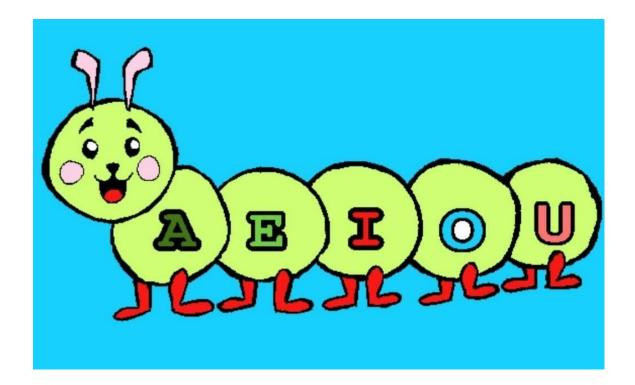
Write any ten words each with two letter phonic words.

A	Е	I	O	U
Am	En	In	On	Us
An	Eg	If	Of	Um
At	Et	It	Og	Up
As	Ed	Ig	Op	Un
Ag	Ef	I1	Ox	Ug

e.g. ant, egg, ink, one, use and so on.

# **Project Work:**

Make wall hanging of vowel caterpillar (or anything of your own choice).



### **Mathematics:**

Write numbers 1-50 (in figures).

Write and learn number names 1-20 (*One-Twenty*).

# **Number Names**

1 - One 11 - Eleven

2 - Two 12 - Twelve

3 - Three 13 - Thirteen

4 - Four 14 - Fourteen

5 - Five 15 - Fifteen

6 - Six 16 - Sixteen

7 - Seven 17 - Seventeen

8 - Eight 18 - Eighteen

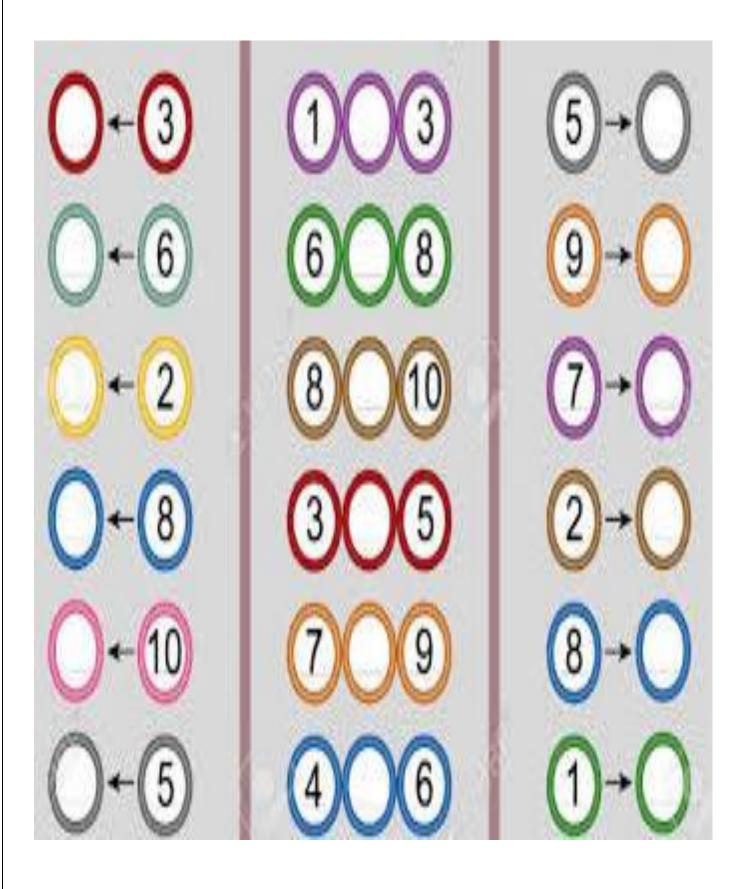
9 - Nine 19 - Nineteen

10 - Ten 20 - Twenty

Note: Write number names in cursive writing.

Write backward counting 20-1.

Worksheet of before, between and after



### **Project Work:**

Make shape hangings (triangle, square, rectangle, heart and circle).



## **EVS:**

Learn the spellings and paste the pictures on the scrapbook of the following:

- 1. Me and my family.
- 2. Any five fruits.
- 3. Any five vegetables.
- 4. Any five colours.
- 5. Any five animals

# اردو:

عملی کام

حروف تہجی "ا" سے "ے" تک لکھیں. حروف تہجی کی مشق کیجے. (دس بار)

نصابی سرگرمی

ایک درخت بناییں جس کے لئے مختلف رنگوں کے کاغذات پتوں کی صورت میں استمعال کریں اور ان پتوں پر حروف تہجی (ا سے ے تک) تحریر کریں.



### **Arabic:**

(Winter Assignment Of KG-1)

كلمة طيبة

كلمة شهادة

كلمة تمجيد

ألقران الكريم

سورة الفاتحة

سورة الناس

سورة الفلق

نوراني قاعده

الحروف الهجائية

مِن (١) الى (ض)

(Dua before sleeping)

دعا قبل النوم

ٱللَّهُمَّ بِسِمِكَ أُمُوتُ وَ أَحِيَا

(Dua after waking up) دعا بعد استيقاظ من النوم

ألحَمدُ لِلَّهِ الَّذِي أَحِيَانَا بَعدَ مَا أَمَاتَنَا وَ الَّيهِ النُّشُورِ

(Arabic Counting)

أعداد

وَاحِد

One

اثنان Two

ثُلَاثَة Three

أربَعَة Four

خَسَة سِتَّة سَبعَة ثَمَانِيَة تِسعَة عَشَرَة Five

Six

Seven

Eight

Nine

Ten

### **Project Work:**

Creating useful and decorative items out of waste available at home, instead of throwing them is the best use for them. Lots of waste is generated at home daily such as coconut shells, old newspapers, glass jars, plastic bottles and cardboard boxes. All these can be used in a creative way to spruce up the interiors.

1. Best out of waste project : example given below . Think about something other than the examples given below.





(Material required : plastic can, bottles, straws, paper plates, paper cups, cartons etc)

#### **OR**

Shoe box aquarium.

(Material required: shoe box, colours, toy fishes, pebbles etc.)

### OR

Wild animals in a jungle.

(Material required: miniatures of animals, artificial grass and tress pebbles etc.)

2. Make snowman / snow Igloo during your holidays and click your picture with the same and paste it on your scrapbook.

